




Make a superhero mask



- 1. PRINT OUT ON THICK PAPER
- 2. COLOUR AND DECORATE YOUR MASK
- 3. MAKE HOLES FOR THE STRING
- 4. CUT OUT YOUR MASK ALONG THE LINES
- 5. TIE STRING OR THIN ELASTIC THROUGH THE HOLES
- 6. FIND A CAPE AND YOU'RE READY TO SAVE THE DAY!



Why not try designing your own superhero mask?

Don't forget to take a snap of your activities and share them with us!

Remember to tag us and use the hashtag #TopTatieTips












Make a superhero mask



- 1. PRINT OUT ON THICK PAPER
- 2. COLOUR AND DECORATE YOUR MASK
- 3. MAKE HOLES FOR THE STRING
- 4. CUT OUT YOUR MASK ALONG THE LINES
- 5. TIE STRING OR THIN ELASTIC THROUGH THE HOLES
- 6. FIND A CAPE AND YOU'RE READY TO SAVE THE DAY!



Why not try designing your own superhero mask?

Don't forget to take a snap of your activities and share them with us!

Remember to tag us and use the hashtag #TopTatieTips



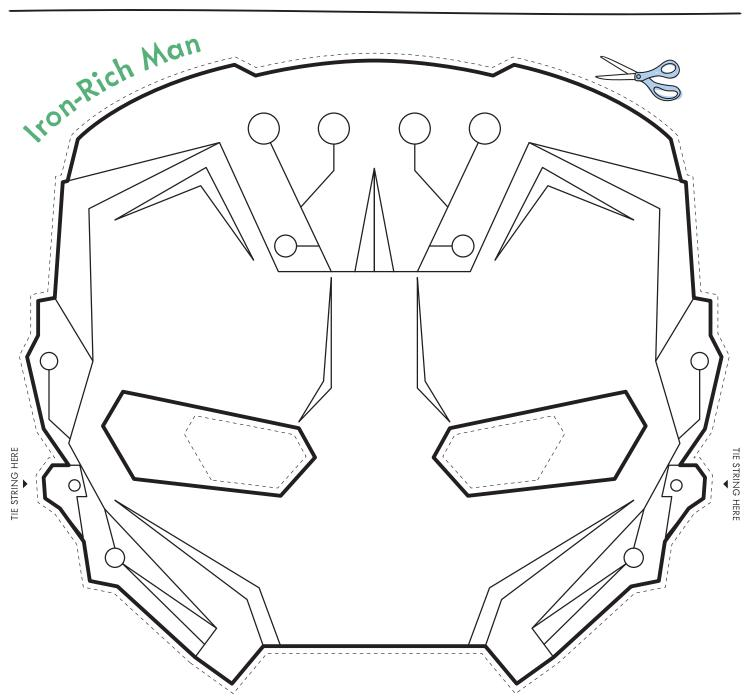








Make a superhero mask



- 1. PRINT OUT ON THICK PAPER
- 2. COLOUR AND DECORATE YOUR MASK
- 3. MAKE HOLES FOR THE STRING
- 4. CUT OUT YOUR MASK ALONG THE LINES
- 5. TIE STRING OR THIN ELASTIC THROUGH THE HOLES
- 6. FIND A CAPE AND YOU'RE READY TO SAVE THE DAY!



Why not try designing your own superhero mask?

Don't forget to take a snap of your activities and share them with us!

Remember to tag us and use the hashtag #TopTatieTips







